# Pyronix

## END USER PYRONIX CLOUD GUIDE

Please note: This only applies if you have your own Pyronix Cloud account

#### Contents

How to renew a subscription

Changing Permissions for a New User

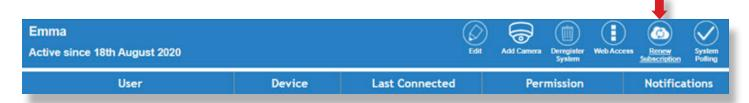
Changing Notifications Settings

Deleting a User from the Pyronix Cloud

Checking if your Subscription is on Auto-Renewal

#### HOW TO RENEW A SUBSCRIPTION

- 1. Log into your PyronixCloud account at <a href="https://www.pyronixcloud.com">www.pyronixcloud.com</a>
- 2. Select 'Renew Subscription'.



3. A system on the PyronixCloud can either be paid monthly or annually. Select '**Pay now**' on the plan you wish to use.



4. Select your **payment method**. This can be via credit or debit card payment, or via your PayPal account.

Card Payment	PayPal Payment

Please note: If you do not have a PayPal account, there is an option to checkout as a guest.

Please note: The pricing will be different if your panel is connected via a SIM module, as there is an additional charge for the data.

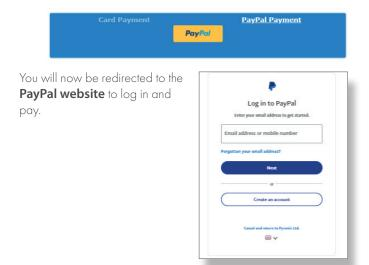
#### **Credit or Debit Card Payment**

To pay via credit or debit card, you will need to enter your card details and select '**Pay Now**'.



#### **PayPal Payment**

Please select 'PayPal Payment' and click the 'PayPal button'.

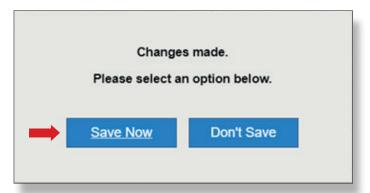


#### CHANGING PERMISSIONS FOR A NEW USER

- 1. Log into your Pyronix Cloud account at <a href="https://www.pyronixcloud.com">www.pyronixcloud.com</a>
- 2. In the 'Permission' column, check the slider is 'Enabled' and the tab is blue. Click on the slider to toggle on and off.

h 2023		Edil Add Camera	Deroglular Wist Asset	Renew System Subscription Politing
er	Device	Last Connected	Permission	Notifications
9BBC9B42500000000	HomeControl2.0 iOS	30/10/2023 14:12:13		<b>⊘</b> Enabled
)pyronix.com	HomeControl+ Android	05/05/2023 12:41:47		<b>⊘</b> Enabled

3. This will bring up a box advising the changes have been made, select 'Save Now'.

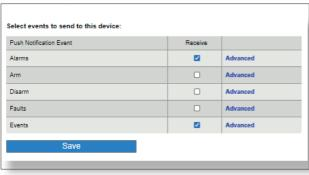


#### CHANGING NOTIFICATIONS SETTINGS

- 1. Log into your Pyronix Cloud account at <a href="https://www.pyronixcloud.com">www.pyronixcloud.com</a>
- 2. To amend the notifications received for a particular user, click on 'Enabled' in the 'Notifications' column.

	Edif Add Cemera	Deroglisher Web Access	Renew Bystom Subscription Polling
Device	Last Connected	Permission	Notifications
HomeControl2.0 iOS	30/10/2023 14:12:13		S Enabled
HomeControl+ Android	05/05/2023 12:41:47		<b>⊘</b> Enabled
ProControl+ Android	30/10/2023 12:51:51		C Enabled

3. This will bring up a box displaying all the push notification events that are currently sent to this user. 'Alarms' and 'Events' are enabled by default. If you wish to receive 'Arm' and 'Disarm' these will need to be enabled by ticking the relevant check boxes.



Number	Push Notification Event	Receive	Voice
-	Select All	✓	<b>✓</b>
263	System Armed	■	<b>Z</b>
298	System Armed with Zones Open	✓	<b>☑</b>
99	Auto Arm Cancelled	■	
100	System Auto Armed	✓	<b>✓</b>
115	System Failed To Arm Correctly	■	
62	Sensor Disabled	✓	
89	Sensor Disabled when System Rearmed	■	
201	System Armed By User 15-25		F73

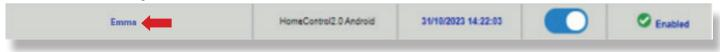
- 4. Tick the notifications you wish to receive. Once selected, press 'Save'.
- 5. Once saved, select 'OK'. To return to the home screen, select 'View Systems'.



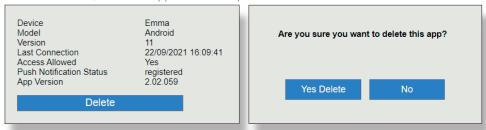
### DELETING A USER FROM THE PYRONIX CLOUD

If you have an old mobile device you no longer use, or you have noticed the 'last connected' is not recent, this user can be deleted from your PyronixCloud account.

- 1. Find the user you wish to delete (check last connected date).
- 2. Select the users name e.g. Emma, this should be in blue.



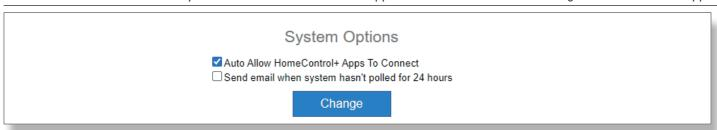
3. Once selected, a box will appear with an option to delete.



4. Once selected, you will be asked to confirm, select 'Yes Delete'.

This user will be removed from the system on the PyronixCloud account and will no longer be able to access the system via the smart device app. If a user is removed by accident, the user is re-added to the PyronixCloud automatically when the user tries to connect the alarm system again with the correct code and password.

Please note: If your PyronixCloud account has 'Auto Allow HomeControl+ Apps To Connect' enabled, the recently deleted user will still be allowed to access to the alarm system if the correct user code and app code are entered when connecting via the smart device app.



#### CHECKING IF YOUR SUBSCRIPTION IS ON AUTO-RENEWAL

- 1. Log into your account at www.pyronixcloud.com
- 2. Select 'Renew Subscription'. This should display subscription information and payment history.



- 3. Under subscription information, if the subscription was currently recurring this would be advised next to 'current status'.
- 4. Within the payment history, it will state date, event, ID, amount and status. If an event shows 'recurring payment' and status 'created', a recurring payment has been created within the account.

